British Columbia's Carbon Tax

An abridged history

Matt Horne Pembina Institute September 9, 2015

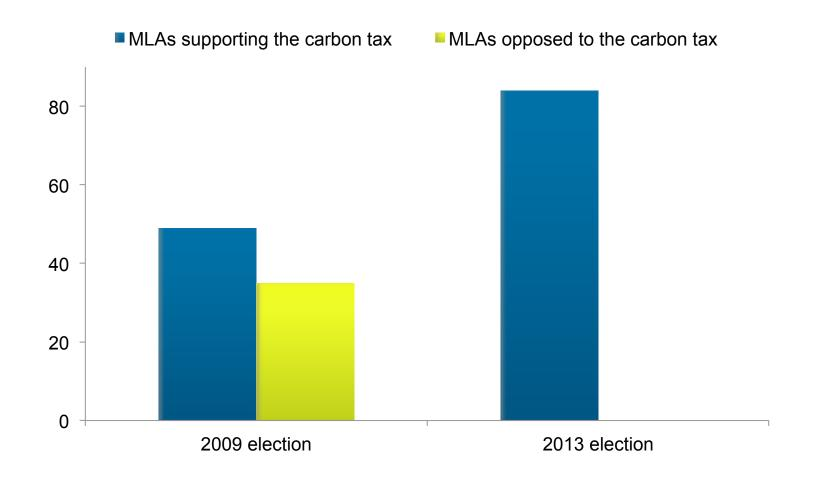


Overview

- Political perspectives
- Public opinion
- Regional challenges
- Business concerns
- Next steps in B.C.



Political perspectives





Public opinion

Support for B.C. style carbon tax 70% 60% 50% 40% **-**B.C. 30% Alberta 20% 10% 0% Nov 2012 Oct 2013 Oct 2014 Feb 2008 July 2008 May 2009 June 2010 June 2011 Nov 2011

(Source: Environics Institute, 2008-2014)



Regional challenges



VS.





Business concerns



















Next steps in B.C.





Thank you

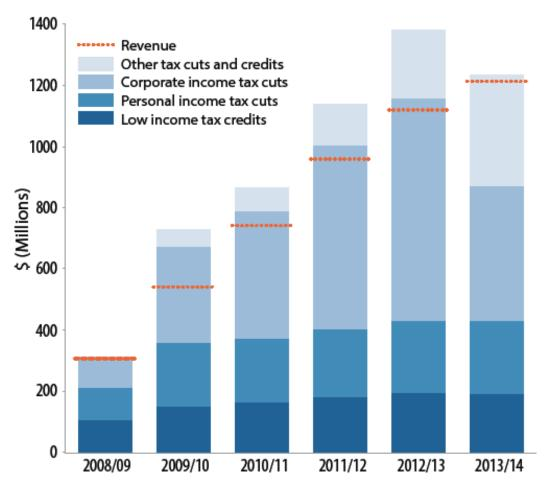
Matt Horne

email: matth@pembina.org

twitter: @HorneMatt

Revenue neutrality

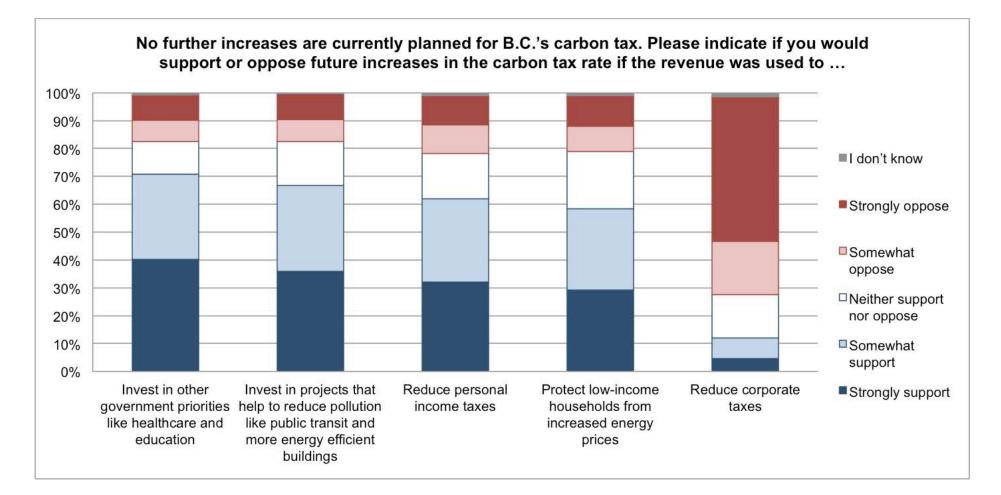
Carbon tax revenue and allocation



Source: Compiled from B.C. Fiscal Plans 2009/10 through 2014/15

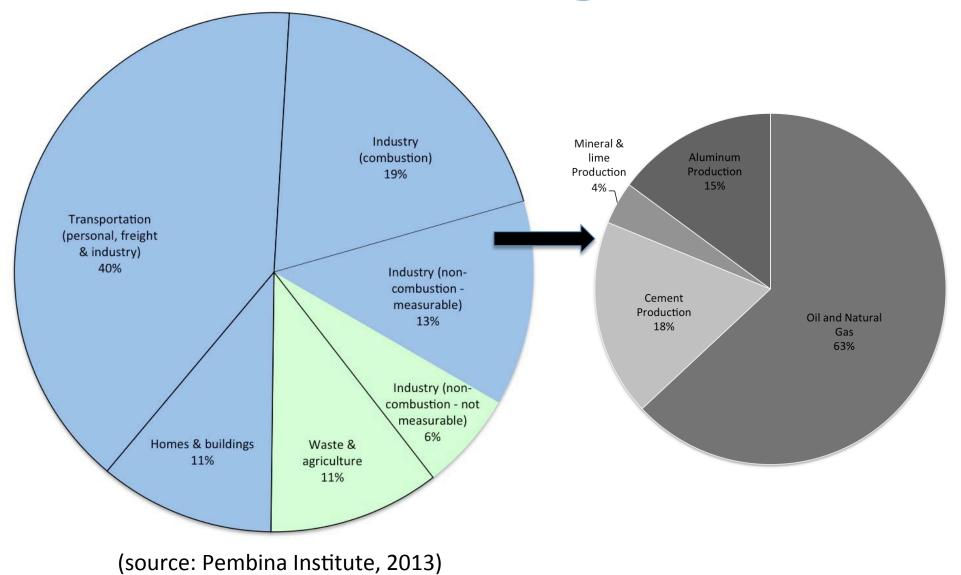


Public opinion about revenue



(source: Pembina Institute and Pacific Institute for Climate Solutions, 2012)

Carbon tax coverage



Thank you

Matt Horne

email: matth@pembina.org

twitter: @HorneMatt