

CO₂ Capture, Utilization and Storage: A Canadian Snapshot

Why carbon capture, utilization and storage matters

Stabilizing atmospheric temperature below a 2°C increase will require halving global greenhouse gas (GHG) emissions by 2050, achieving net-zero emissions by 2055-2080, and pursuing net-negative emissions thereafter.¹

Most credible scenarios to achieve this rate of decarbonization require widespread deployment of carbon capture, utilization and storage (CCUS).²

Canada is among the leading countries in CCUS technology development, large-scale demonstration and commercialization.

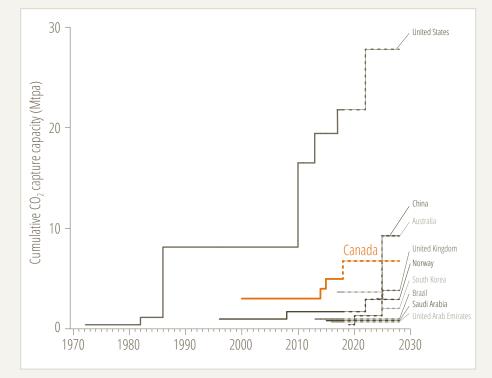


Figure 1: Global growth in large-scale carbon capture projects³

\$800 billion market for CO₂ utilization

R&D and technology development		
Formic acid Desalination Enhanced geothermal systems	Scale-up and early commercialization	
	Carbon	Commercial
	mineralization Algae cultivation Methanol production	Concrete curing
		Bauxite residue carbonation
	Polymer/chemical feedstock	Urea yield boosting
	Enhanced coal bed methane recovery	

Figure 2: Carbon utilization pathways and their technological maturity⁴

The global market for CO₂-based products could grow to the same physical scale as the global oil industry today, generating US\$800 billion in value annually.⁵ The emergence of an industry of this scale is among the most exciting economic opportunities of our time.

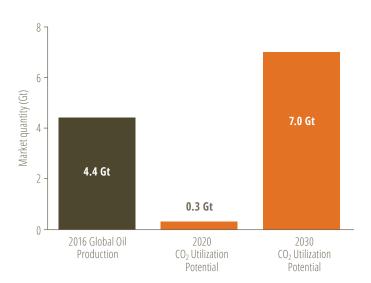


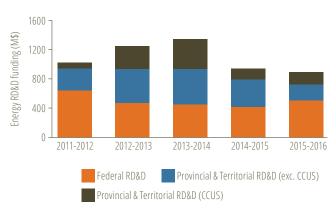
Figure 3: CO₂ utilization market potential^{6,7}

Competitive positioning of Canada's CO₂ utilization technology and market

Canada spends a comparatively-high portion of its energy-related public research, development and demonstration (RD&D) budget on CCUS.

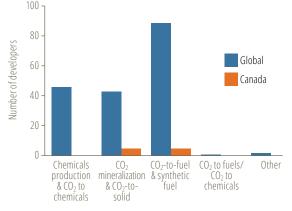
As a member of Mission Innovation, Canada seeks to double its 2014-15 funding for clean energy and clean technology development to \$775 million by 2020.⁸

Figure 4: Canadian public investment in CCUS as a portion of energy RD&D funding⁹



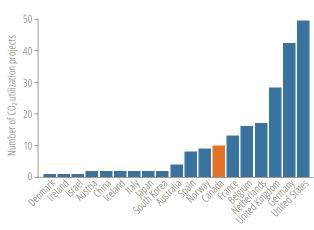
Of the global pool of 181 active CO_2 utilization projects at pilot and commercial levels, 10 are in Canada. The country is home to 12% of the CO_2 mineralization and CO_2 -to-solid projects, as well as 6% of the CO_2 -to-fuel projects. Canada is also one of the top nations in terms of the number of patents filed, placing fourth behind the U.S., China and the European Patent Office.¹⁰

> Figure 5: 2018 Canadian share of active technology developers, by carbon utilization pathway¹¹



By 2035, carbon utilization has the potential to store approximately 22% (165 Mtpa) of Canada's annual GHG emissions, based on 2017 levels. This could generate C\$8.2 billion per year in avoided emissions alone (at a carbon price of C\$50/t).

> Figure 6: Canada is a leader in carbon utilization, based on the global distribution of carbon utilization projects by country¹¹



Endnotes

- 1. Bataille et al., 2018, https://www.sciencedirect.com/science/article/pii/ S0959652618307686
- Shell SKY Scenario: https://www.shell.com/energy-and-innovation/ the-energy-future/scenarios/shell-scenario-sky.html
- Graph includes only large-scale facilities based on the data from Global CCS Institute: https://www.globalccsinstitute.com/projects/ large-scale-ccs-projects
- Pembina Institute CCU factsheet: https://www.pembina.org/reports/ ccu-fact-sheet-2015.pdf, and Ecofys: https://www.ecofys.com/files/files/ pluto-eng-2016-assessing-use-of-co2-natural-sources-turkey.pdf
- 5. https://assets.ctfassets.net/xg0gv1arhdr3/27vQZEvrxaQiQEAsGyo SQu/44ee0b72ceb9231ec53ed180cb759614/CO2U_ICEF_Roadmap_ FINAL_2016_12_07.pdf
- BP Statistical review of world energy: https://www.bp.com/content/dam/ bp/en/corporate/pdf/energy-economics/statistical-review/bp-stats-review-2018-full-report.pdf
- The Global CO₂ Initiative, Global roadmap for implementing CO₂ utilization: https://assets.ctfassets.net/xg0gv1arhdr3/27vQZEvrxaQiQE AsGyoSQu/44ee0b72ceb9231ec53ed180cb759614/CO2U_ICEF_Roadmap_ FINAL_2016_12_07.pdf
- Natural Resources Canada: https://www.nrcan.gc.ca/energy/resources/ mission-innovation/18612
- Natural Resources Canada: https://www.nrcan.gc.ca/energy/facts/ energy-economy/20062
- 10. Qui and Yang, 2018: https://www.mdpi.com/2071-1050/10/3/877
- $11. \ SCOT-Smart CO_2 \ Transformation: \ http://database.scotproject.org/projects$

pembina.org

pembina.org/subscription email updates Twitter.com/pembina

facebook.com/pembina.institute

cmcghg.com

twitter.com/cmcghg